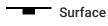


Alana Surface Mounted Ceiling light



Features

• This ceiling light with integrated LED comes in two finishes.





• It has adjustable lamp head. Rated at 7W and producing a bright 560 lumens, it is super efficient compared to standard halogen spotlights.





• The modern design is great for use in living rooms, kitchens and bedrooms.



TECHNICAL DATA SHEET - ALANA - 19905 - SURFACE MOUNTED CEILING LIGHT











TECHNICAL DATA

Product Data Surface Mounted light **BRIDGELUX LED** Lamp Type

7W Wattage 3000K **Color Temperature** Rated Luminaire Luminous Flux 560lm **Rated Luminaire Efficiency** 80lm/W **IP Rating** 44 36° **Beam Angle**

Input Voltage AC220-240V **Output Voltage** 30-42V **Frequency Range** 50-60 Hz CRI Ra>90 >0.5 **Power Factor** Current 150mA **Safety Class** Class I **Operating Temperature** -20°C ~ +40°C


SDCM(MacAdam) < 3

Material Die cast Aluminium

Finish White

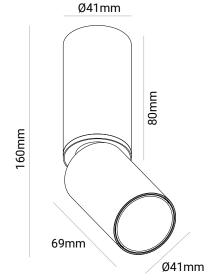
60,000 Hours Life Span Warranty 6 Years

Applications Residential, Commercial, Hospitality etc.









TECHNICAL OPTIONS

CCT	4000K, 6000K
Finish	Black
Control	Switchable/TRIAC/0-10V/DALI/1-10V